

APRIL 2015 BATHS 6:3:2

endurance


twin skin polystyrene bonded deep ribbed backing for strength & rigidity



Endurance bath panels



Reverse side of the panel





All measurements shown are in millimetres. Drawing sizes are not to scale.

endurance

Front panel 1700mm PP2181WH
End panel 700mm PP2182WH
End panel 750mm PP2183WH

material

Twin skin polystyrene (outer skin 3mm, inner skin 2mm).

colours

White WH.

fixings

Secured under bath rim using clips supplied with bath and screwed to timber blocks (not provided).

note

Suitable for use with 1700mm baths. Can be trimmed if required.

